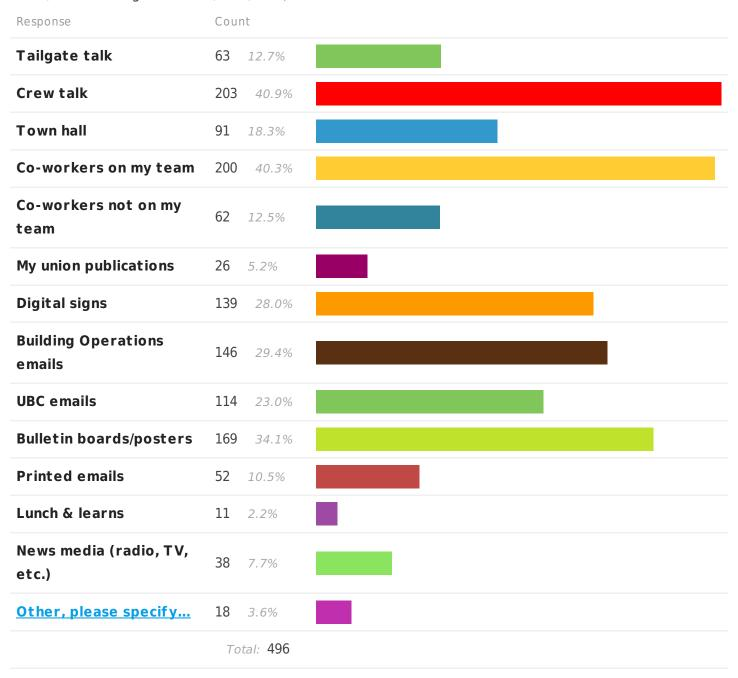
For website

How do you currently hear information about Building Operations' projects, initiatives and plans (i.e. EAOS, New Building Transition, NPS, etc.)?



How would you like to hear this information?

Response	Count
Tailgate talk	44 9.0%
Crew talk	228 46.6%
Town hall	102 20.9%
Co-workers on my team	100 20.4%
Co-workers not on my team	30 6.1%
My union publications	34 7.0%
Digital signs	129 <i>26.4</i> %
Building Operations emails	176 <i>36.0%</i>
UBC emails	130 26.6%
Bulletin boards/posters	164 <i>33.5</i> %
Printed emails	61 12.5%
Lunch & learns	31 6.3%
News media (radio, TV, etc.)	28 5.7%
Other, please specify	14 2.9%
	Total: 489

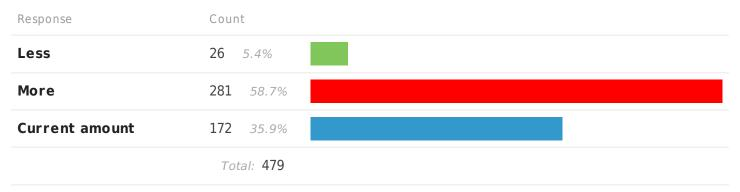
Who do you hear this information from?

Response	Cour	nt	
My direct supervisor	301	62.1%	
My manager	184	37.9%	
My superintendent	107	22.1%	
The managing director (Karyn)	75	15.5%	
A manager from another team	25	5.2%	
Co-workers on my team	160	33.0%	
Co-workers not on my team	50	10.3%	
My union representative	40	8.2%	
Other, please specify	22	4.5%	
	То	tal: 485	

Who would you like to hear this information from?

Response	Cou	nt	
My direct supervisor	317	67.0%	
My manager	213	45.0%	
My superintendent	113	23.9%	
The managing director (Karyn)	87	18.4%	
A manager from another team	19	4.0%	
Co-workers on my team	89	18.8%	
Co-workers not on my team	25	5.3%	
My union representative	45	9.5%	
Other, please specify	19	4.0%	
	То	tal: 473	

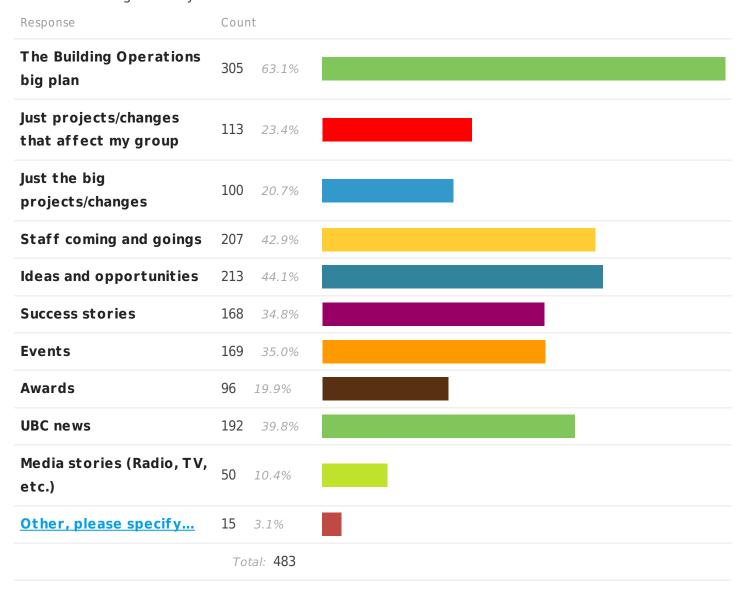
How much information do you want to hear?



Do you have easy access to read more of information when you want it?

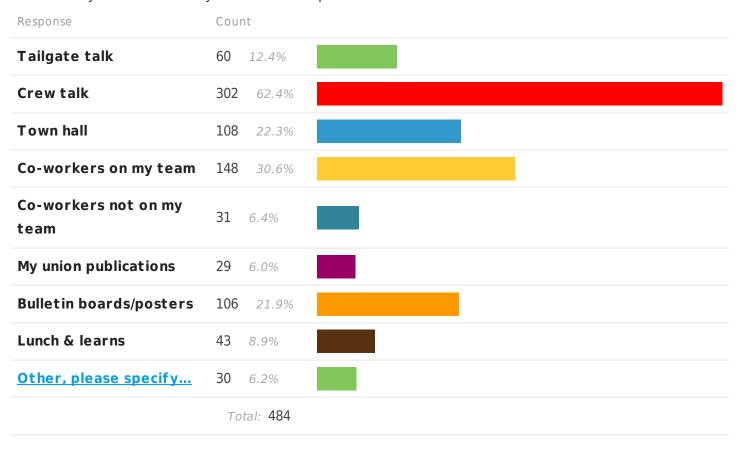
Response	Count
No access	23 4.9%
Poor access	32 6.8%
Fair access	131 27.8%
Good access	214 45.3%
Excellent access	72 15.3%
	Total: 472

What other things would you like to hear about?



Response	Count
More	243 51.6%
Less	26 5.5%
The current amount	202 42.9%
	Total: 471

How would you like to share your ideas and opinions?



How would you like hear back about how your ideas and opinions have been used?

Response	Count
Tailgate talk	44 9.2%
Crew talk	237 49.8%
Town hall	103 21.6%
Co-workers on my team	97 20.4%
Co-workers not on my team	27 5.7%
My union publications	18 3.8%
Digital signs	101 21.2%
Building Operations emails	133 27.9%
UBC emails	83 17.4%
Bulletin boards/posters	147 <i>30.9</i> %
Printed emails	50 10.5%
Lunch & learns	17 3.6%
The news media	17 3.6%
Other, please specify	20 4.2%
	Total: 476

Is there a digital sign (TV monitor) where you work?

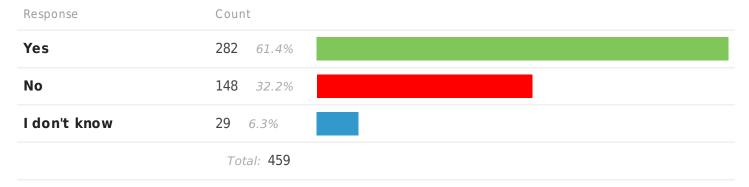
Response	Count
Yes	315 66.9%
No	133 28.2%
l don't know	23 4.9%
	Total: 471

Response	Count
Yes	331 77.2%
No	47 11.0%
Why?	51 11.9%
	Total: 429

Have you claimed your UBC.ca email address yet?

Response	Count
Yes	241 52.7%
No	171 <i>37.4</i> %
Why?	45 9.8%
	Total: 457

Do you receive the email newsletter (Building Operations Weekly)?



Is the information in it useful to you?

Response	Count
Yes	324 77.5%
No	53 12.7%
Why?	41 9.8%
	Total: 418

What team do you consider yourself a part of?

Response	Count
Municipal	57 12.2%
Custodial	229 48.9%
Trades	135 28.8%
Customer Services	73 15.6%
Asset Stewardship	7 1.5%
Other, please specify	22 4.7%
	Total: 468

What team role do you identify yourself with?

Response	Count
Front line team member	199 45.9%
Sub-head	29 6.7%
Head/Supervisor	83 19.1%
Professional staff	57 13.1%
Manager	23 5.3%
BOLT member	3 0.7%
Other, please specify	40 9.2%
	Total: 434

Question 17

Response	Count
CUPE 116	418 89.3%
IUOE 882	30 6.4%
AAPS	20 4.3%

Total: 468

What is your employment situation with UBC?

Response	Count
Full-time	390 86.9%
Part-time	57 12.7%
Casual	1 0.2%
Temporary	1 0.2%
	Total: 449

How long have you been with UBC?

Response	Count
Less than 1 year	33 7.1%
1-3 years	39 8.4%
3-10 years	164 <i>35.4</i> %
More than 10 years	227 49.0%
	Total: 463